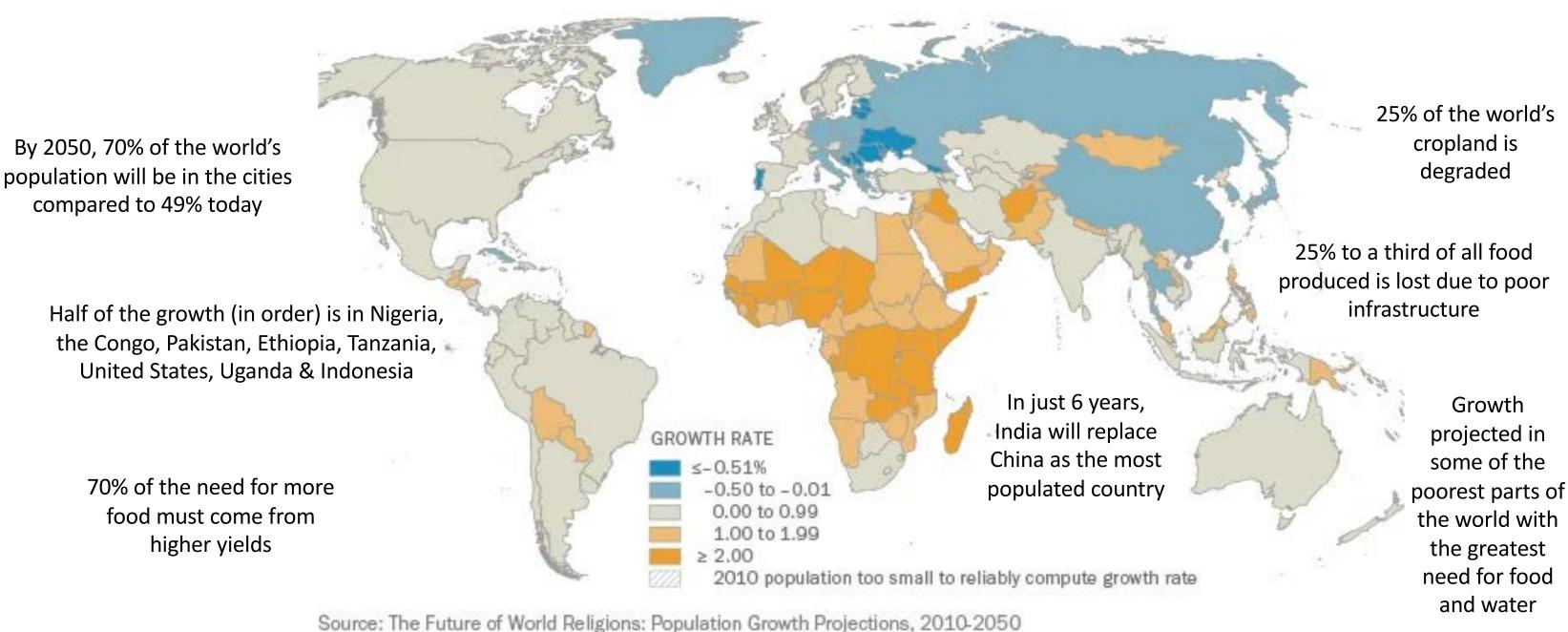
Projected Annual Growth Rate of Country Populations, 2010-2050



PEW RESEARCH CENTER

IANR All Hands Meeting



January 17, 2020

NU president experiences Big Red momentum firsthand

TWO-DAY TOUR FEATURES MEETINGS WITH STUDENT, FACULTY, STAFF LEADERS

LINCOLN - In his first official visit to the University of Nebraska–Lincoln, new NU President Ted Carter toured campus facilities, meet with administrative leaders and talked face-to-face with students, faculty and staff.

The two-day tour showcased the growing momentum of the NU system's flagship institution, featuring overviews of capital projects on City, East and Nebraska Innovation campuses. Carter met one-on-one with Chancellor Ronnie Green, discussing the N2025 strategic plan and N150 vision; and received briefings from members of the chancellor's executive leadership team. The schedule also included focused discussions with students, faculty and staff, and attending the MLK Freedom Breakfast.





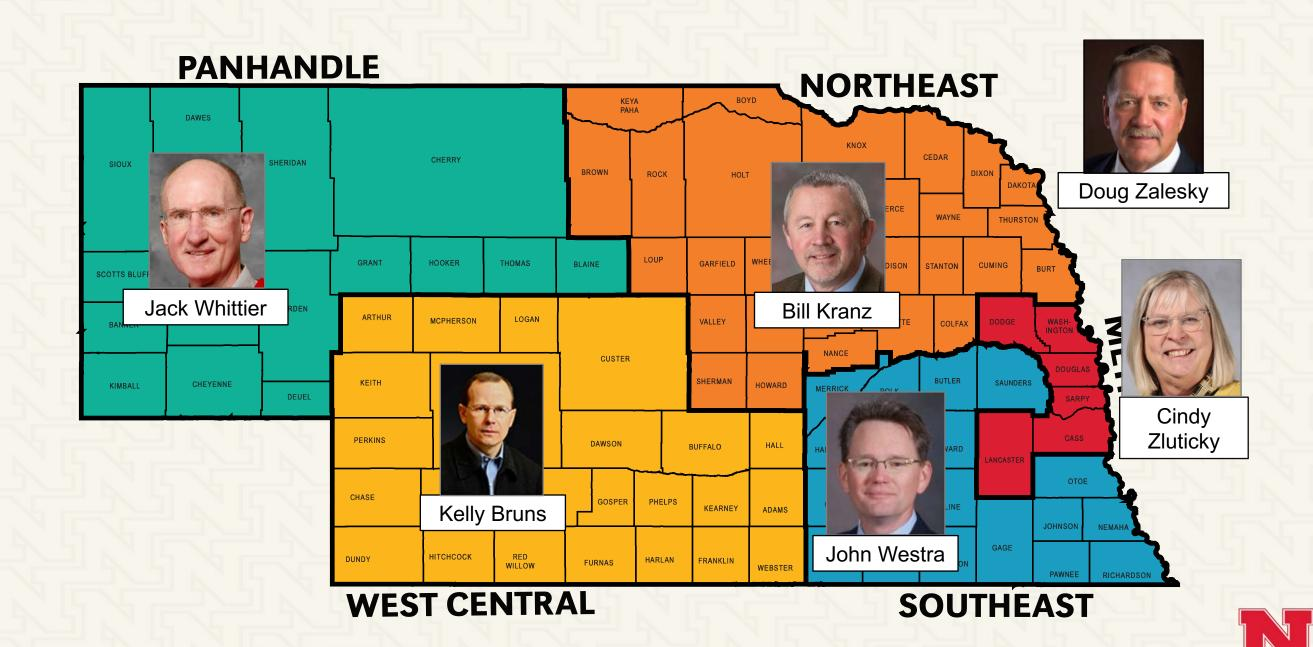


From Extension Districts to Engagement Zones

Chuck Hibberd Nebraska Extension



Extension Districts (2016)



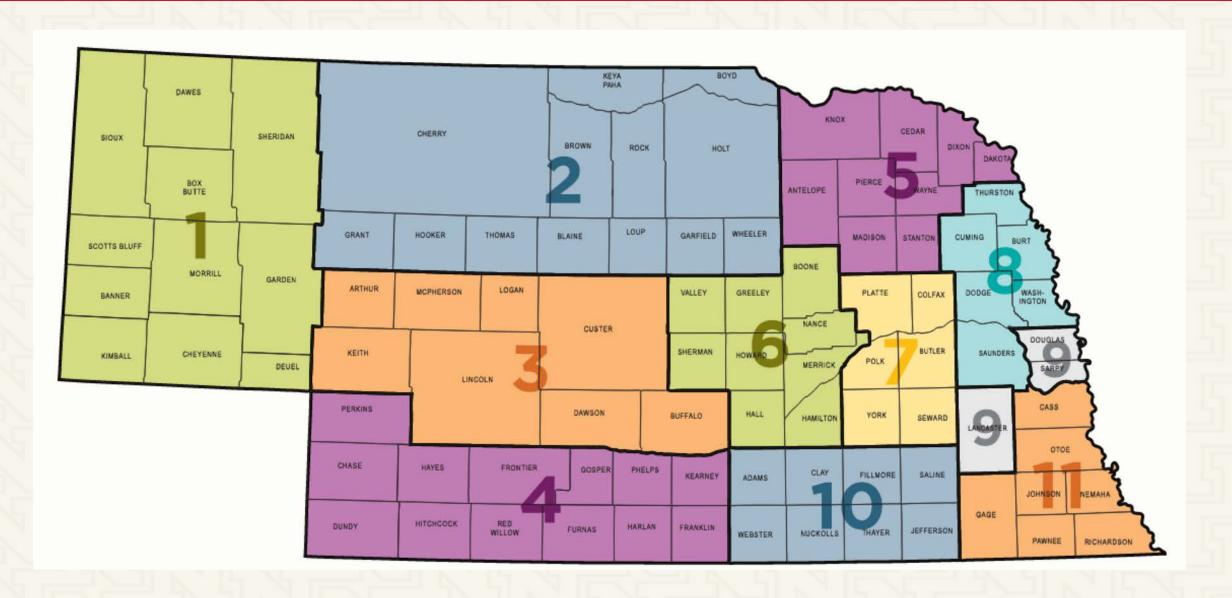
Opportunities

- Employee success
- Stakeholder connections
- UNL Community Engagement

Every person and every interaction matters



Engagement Zones



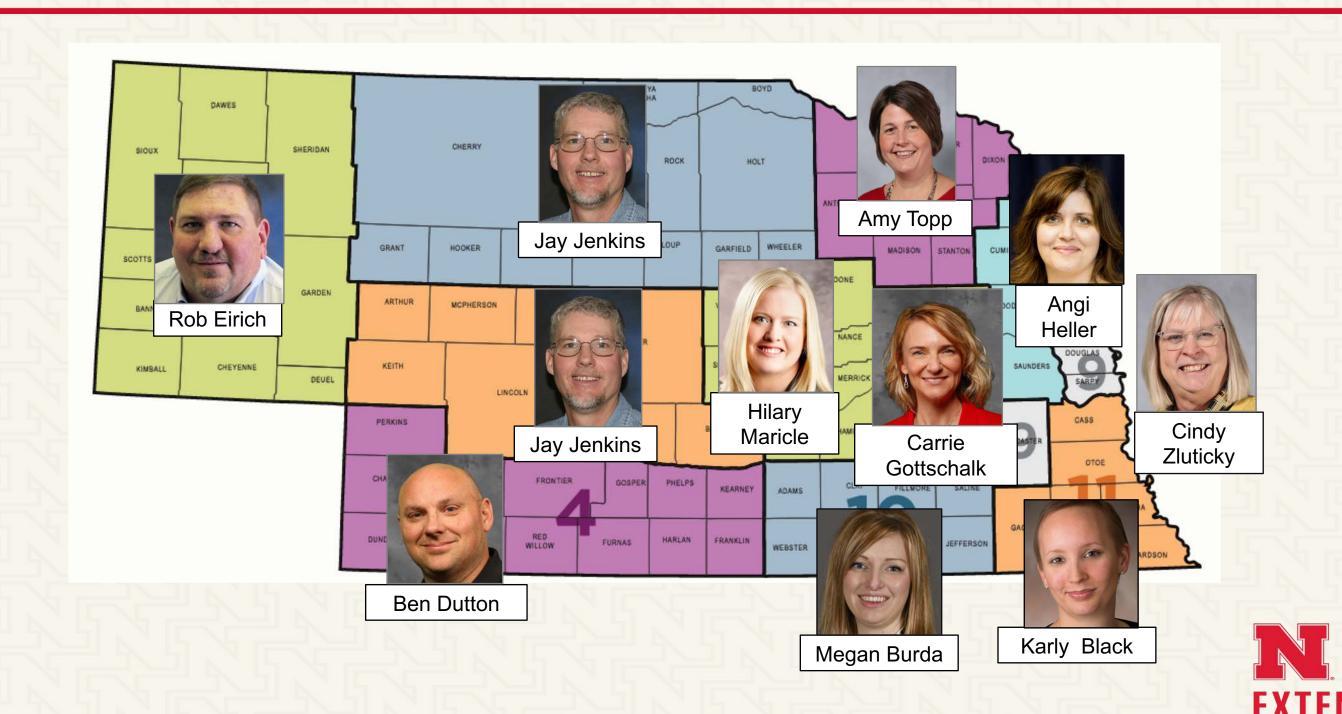


Characteristics

- Nurture employee success
- Advance people and communities
- Appreciate and honor differences
- Get the right people to have the right conversations about the well-being of Nebraskans and our communities
- Cultural broker connect with all of UNL
- Accountable move the needle every day



Engagement Zone Coordinators











My teaching load not changed in for the past 30 years. Indeed, because enrollment in my courses has increased, I am actually teaching more students than ever before. Yet, according to the 2019 "Teaching-Advising Calculator", my calculated teaching FTE actually decreased. Was something changed in the algorithm to explain this?



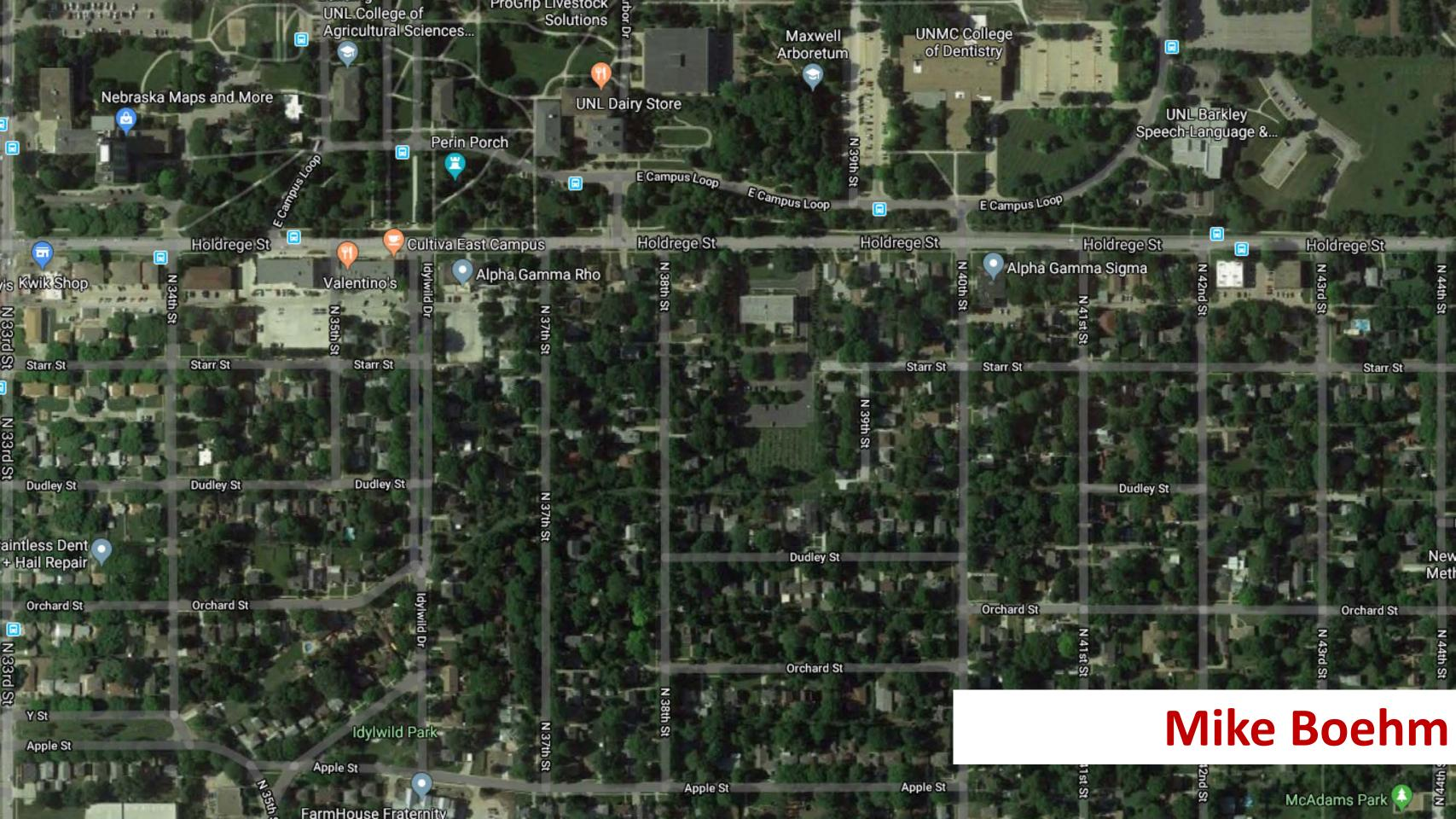


Does IANR have a Diversity and Inclusion strategic plan in place? If so, would you please share it?





What are the plans for fixing streets, parking lots, and sidewalks on East Campus? The are numerous locations with cracked/buckling/pothole areas both on the streets and sidewalks that could be a safety issue.





Are there plans for off-campus parking or increased campus parking for students, staff, and faculty once the ECCO (East Campus Community Organization) restricts neighborhood parking from 33rd Street to 43rd Street and from Holdrege Street to the MOPAC bike trail?





What are potentials for dedicating more of our research and teaching [and extension] to non-production topics that will contribute to sustainability of rural families and communities and long-term human viability?





How can we be expected to attract and retain employees when our annual raises don't even cover inflation and our starting wages don't compete with comparable jobs outside the University?





What is the status of the dean search at the Nebraska College of Technical Agriculture (NCTA)?





What is the timeline of the demolition and reconstruction of the new Mabel Lee Hall?





What is the status of the chair openings in the Department of Child, Youth & Family Studies (CYAF) and the Department of Textiles, Merchandising & Fashion Design (TMFD)?





What are the next steps regarding the Nebraska Center for Virology and the Morrison Life Science Research Center?





What professional development and promotion opportunities are available to full-time research and administrative staff, to help with their retention?





Are there plans to simplify or consolidate the many required faculty reporting processes (e.g., Activity Insight, CV submission, Hatch reporting)?

UNIVERSITY of NEBRASKA-LINCOLN

Log In

Search

Q



Budget Model Redesign

Operating Budgets

Budget Calendar

Training and Resources

Staff Directory

Records Retention Policy

Nebraska Business & Finance Budget Budget Model Redesign

Budget Model Redesign



In the fall of 2016, Chancellor Ronnie Green formed a task force to perform a review of University of Nebraska-Lincoln's existing budget system in order to better align the University's budget allocation with university goals and objectives.

The task force:

- · reviewed UNL's existing budget system
- documented general processes for resource allocations
- · investigated "best practices" in higher education budgeting
- · drafted a series of recommendations.

The task force released its <u>full report</u> in the spring of 2017 and recommended UNL move from a Central-Administration Management (CAM) model to a modified Responsibility Centered Management (RCM) Model.

A steering committee to lead the campus through the implementation process was selected and began work in March of 2019.

What is UNL's Budget Model?

The University of Nebraska-Lincoln has chosen an incentive-based management system. This budget model will support the achievement of the University by decentralizing budget authority - transferring it from central administration to individual schools or programs.

BUDGET MODEL FEEDBACK/QUESTIONS

How does it work?

Mike Boehm

The incentive-based budget model at UNL delegates operational authority to primary units (colleges and auxilaries) and support



How will the RCM/IBM model impact the way in which revenue flows from IANR/CASNR to departments and other units, like institutes and centers?





Previous Awardees

2014

- David Holding
- **Greg Kruger**

2015

- Samodha Fernando
- Patricio Grassini
- Amanda Ramer-Tait

2016

- Oleh Khalimonchuk
- James Schnable
- Dirac Twidwell

2017

- Dipti Dev
- Hiep Vu

2018

- Ozan Ciftci
- Yufeng Ge

Agricultural Research Division Junior Faculty for Excellence in Research Award

2019 Awardees



Rebecca L. Roston

Biochemistry Plant Science Innovation



Samuel E. Wortman

Agronomy & Horticulture

Welcome New Faculty Since September All Hands Meeting



Rebecca Funk



Hannah Greenwell



Erin Kampbell



Andrew Larson



Kacie McCarthy



Juan Pablo Monzon



Sunil Sukumaran



Susan VanderPlas

New Leaders Since September All Hands Meeting



Jenny Dauer Associate Director, School of Natural Resources



Walter Schacht
Director, Center for Grassland Studies



Paul Springer
Interim Chair, Child, Youth and Family



Cara Pesek
Director of Communications,
IANR Vice Chancellor's Office



Kevin Pope
Director, Nebraska Cooperative
Fish and Wildlife Research



Yiqi Yang
Interim Chair,
Textiles, Merchandising and Fashion Design







Dairy Store







Grand reopening: March 12, 2020



Nebraska East Campus Union

TARGET dates

Dining Center
Starbucks & 2nd Floor
Great Plains Room
3rd Floor & Bowling Alley

NOW OPEN! Feb. 24, 2020 Apr. 1, 2020 Oct. 2020





Life Science
Annex
Expansion
Gnotobiotic
Mouse
Facility








Innovation Campus hotel, office building get OK from Lincoln City Council







New incubator for ag, food startups opening at Innovation Campus

the combine

Where Agriculture Scale

Insights Networ

Capital

ncubation Space

bout

Contact Us

The Combine is a statewide initiative supporting high growth entrepreneurs in food and agriculture. The program consists of commercialization support through mentorship and a capital readiness program, networking events, a network of partnering producers across the state, as well as incubation space on Nebraska Innovation Campus.

Founding Sponsors

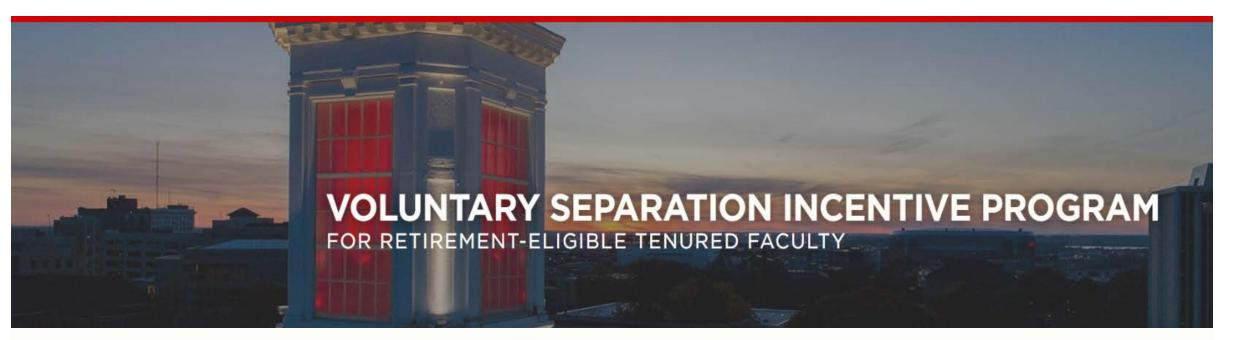




Statewide Sponsors

The 2017 Economic Impact of Nebraska's Agricultural Production Complex

Brad Lubben, Extension Associate Professor of Agricultural Economics,
Policy Specialist, and Director, North Central Extension Risk Management Education Center
Jeff Stokes, Professor of Agricultural Economics and Hanson-Clegg-Allen Endowed Chair in Agricultural Banking and Finance
Eric Thompson, Professor of Economics & Director, Bureau of Business Research



Dear Colleagues,

The University of Nebraska is offering eligible faculty an opportunity to retire early through our Voluntary Separation Incentive Program.

The VSIP provides flexibility to our faculty regarding their retirement options. Based on past experience, we know a number of faculty may be considering retirement, and the VSIP gives those faculty an attractive option while also creating flexibility in the university's budget to reinvest in priorities or plan for future uncertainty.

To be eligible for the VSIP, faculty must be tenured, at least 62 years old at the date of separation, and must have served at the University of Nebraska for at least 10 years. Faculty who choose to participate will be paid a lump sum of **80 percent of their base salary**. The program is entirely voluntary.

You may access the VSIP application here. Faculty have until **December 3, 2019** to submit applications to the Executive Vice Chancellor's office, and will be notified by December 16, 2019 whether their applications have been accepted.

You may be asking: Why offer the VSIP now? We have discussed this matter carefully with our academic and business leadership teams and Interim President Fritz.

We believe providing a flexible retirement option to our most senior faculty, who have collectively given many decades of service to the university and contributed enormously to our upward trajectory, is the right thing to do. We estimate 400 faculty across the UNL, UNO and UNK campuses are eligible to participate in the VSIP this year.

Concurrently, it makes good fiscal sense to create flexibility in our budget when we can. Past VSIP savings have allowed us to reinvest in the next generation of faculty and invest in research and other strategic priorities.

In addition to the application, you'll find detailed information on the VSIP, along with common questions and answers here.

Thank you for all you do for the University of Nebraska.

Sincerely,

Ronnie, Richard, and Mike

Summary

- 67 Total Applicants
- 1 Withdrawn
- 66 Approved
- 14 IANR
 - February 13, 2020





66

This is about preparing the next generation of problem-solvers, innovators and leaders in resilient food, energy, water and societal systems."

- Tiffany Heng-Moss Dean, College of Agricultural Sciences and Natural Resources

The Northeast Nebraska Agriculture and Natural Resources Education Compact includes the following Nebraska institutions:

















Investing in Nebraska



The Department of Plant Pathology offers a wide range of research opportunities in both basic and applied topics. Our graduate programs are designed around your own research, extension, and career goals. Opportunities for research at the M.S. and Ph.D. levels include:

- · molecular plant pathology
- · fungal molecular genetics
- phytobacteriology
- nematology
- virology
- epidemiology
- biocontrol
- disease resistance
- plant diseases

Opportunities also exist for inter-disciplinary programs in biotechnology, plant breeding, microclimatology, plant stress, pest management, and international agriculture.






Our Department

We are a medium-sized department of 18 faculty who have diverse interests. Our graduates are sought for positions in academe, government, and the private sector.

The department has access to state-of-the-art facilities and instrumentation to support research interests ranging from the most applied to the most basic. Laboratory based research is conducted in



Projected Annual Growth Rate of Country Populations, 2010-2050



PEW RESEARCH CENTER







#2 Zero Hunger



#3 Good Health & Well-Being



#4 Quality Education



#5 Gender Equality



#6 Clean Water & Sanitation



#7 Affordable & Clean Energy



#8 Decent Work & Economic Growth



#9 Industry,
Innovation
& Infrastructure



#10 Reduced Inequalities



#11 Sustainable
Cities &
Communities



#12 Responsible Production & Consumption



#13 Climate
Action



#14 Life Below Water



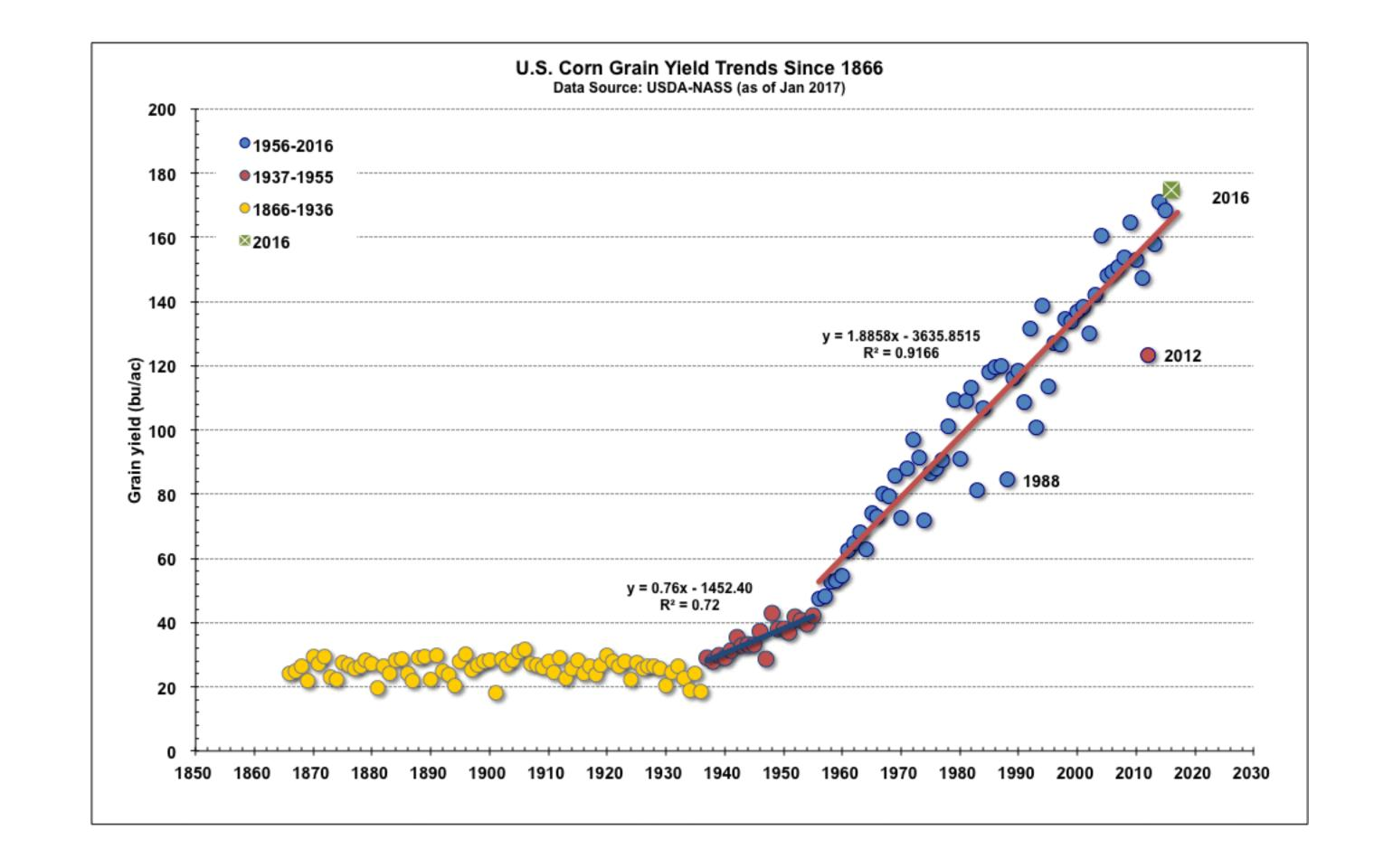
#15 Life
On Land



#16 Peace,
Justice and
Strong Institutions



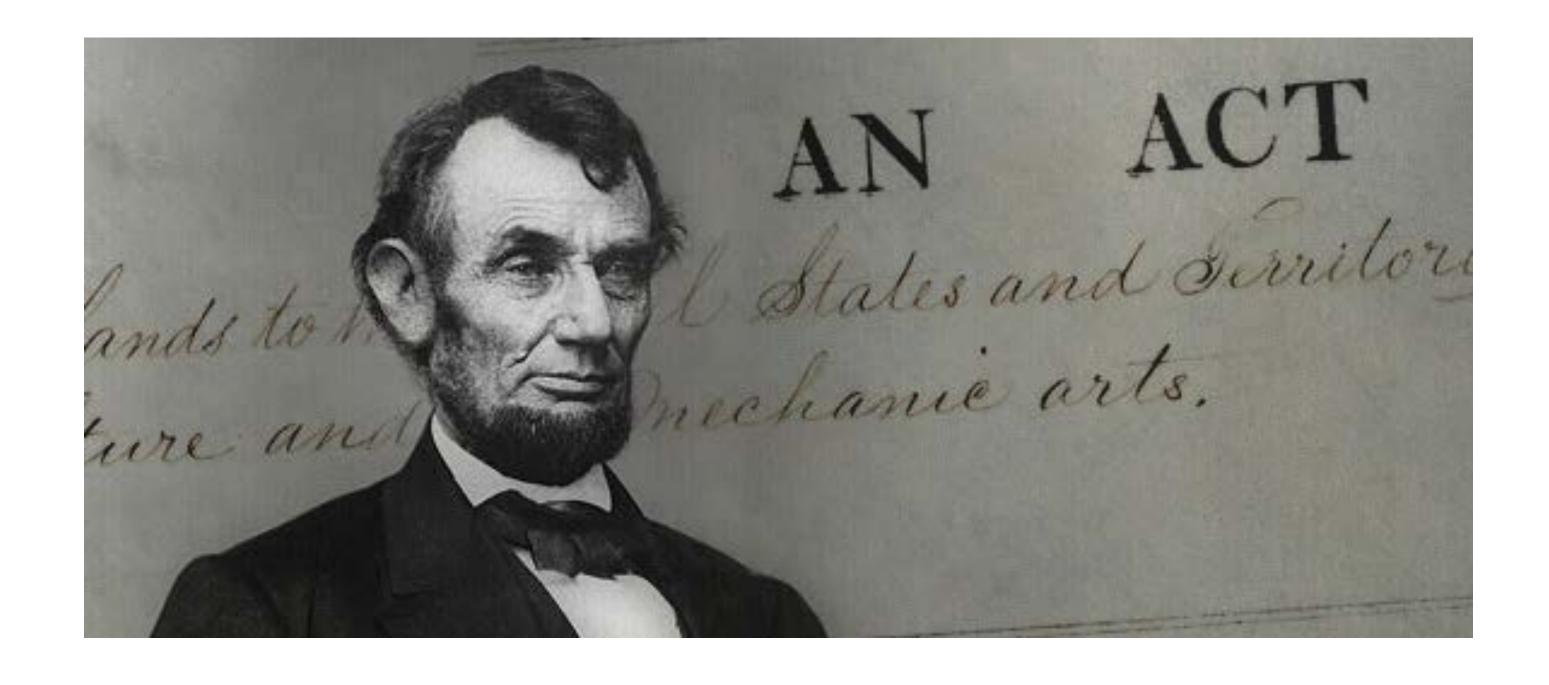
#17 Partnerships for the Goals











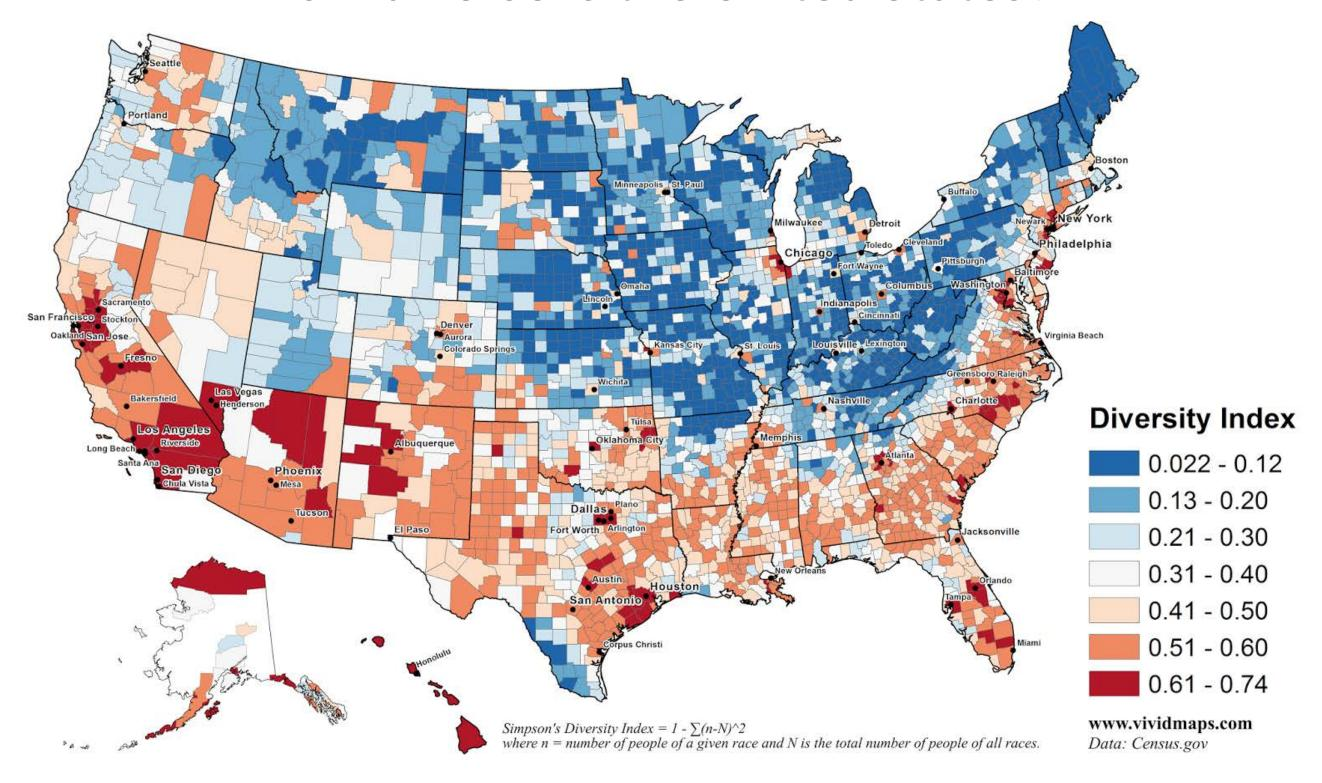
1862....1887.1890....1914..........1994

Teaching & Learning, Research & Discovery, and Extension & Engagement

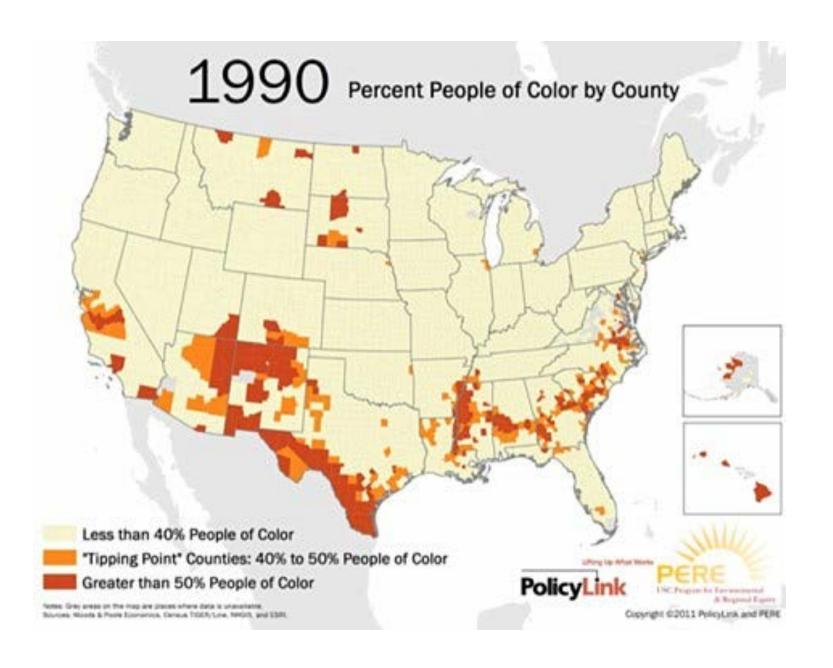


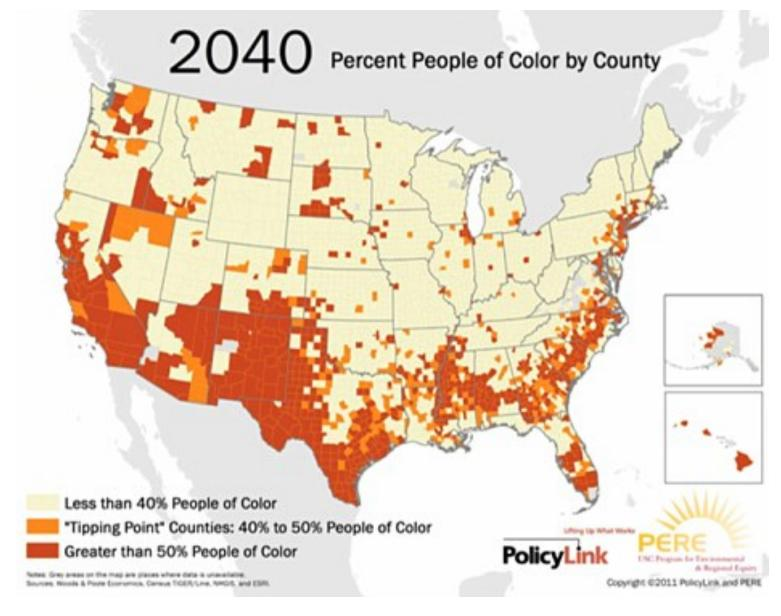
Minding the gaps...our access mission

How diverse is the United States?



Projected Change in U.S. Demographics





Are we keeping pace?

Who goes hungry?

Hunger can affect people from all walks of life. Many Americans are one job loss or medical crisis away from food insecurity - but some people, including children and seniors, may be at greater risk of hunger than others. Get the facts.





Child hunger >



Senior hunger >



Rural hunger >



African American hunger >



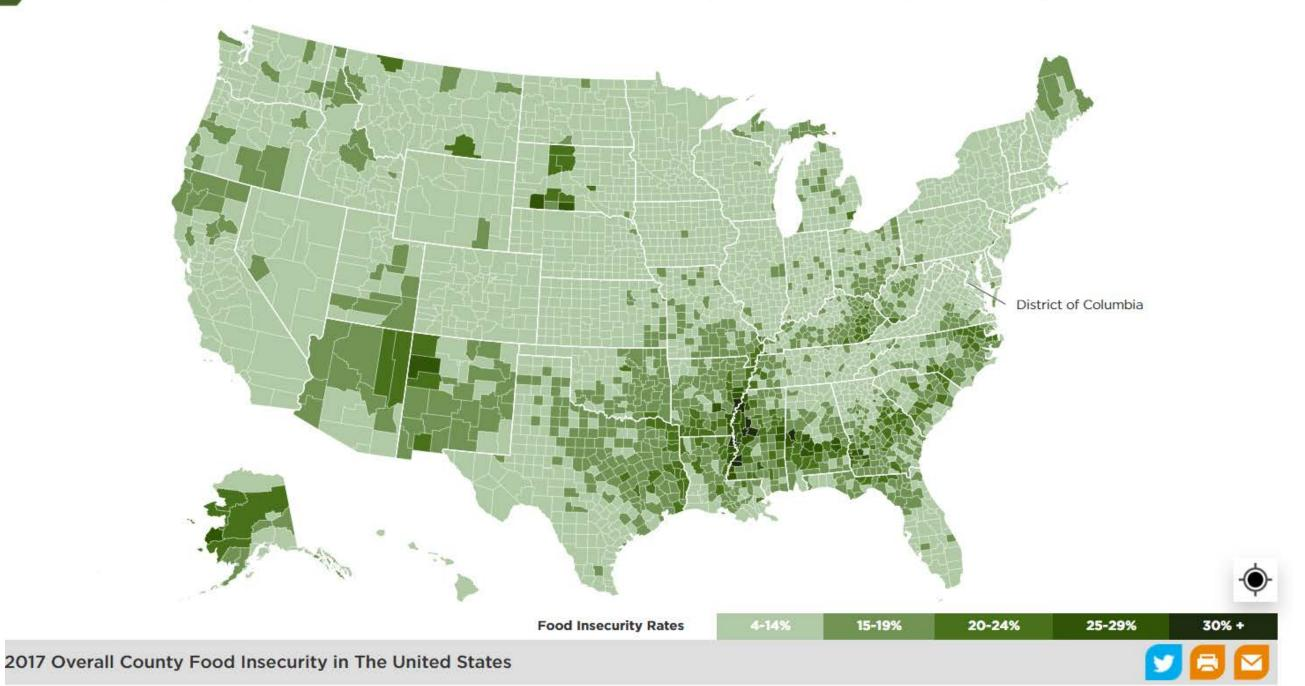
Latino hunger >



Hunger and poverty >



Every community in the country is home to people who struggle with hunger. Since federal nutrition programs don't reach everyone in need, food banks help fill the gap. Learn more about local food insecurity by exploring data from Feeding America's annual Map the Meal Gap study. When we better understand hunger, we can help end hunger.













CEO CORNER







NEWS & VIEWS

RESOURCES

CONTA

BOUT

ARCH

OUR WORK

Lumina's Goal

Priorities

Grants

Progress



Lumina's goal—that 60% of Americans hold degrees, certificates or other high-quality postsecondary credentials by 2025—is essential to meeting our nation's growing need for talent.

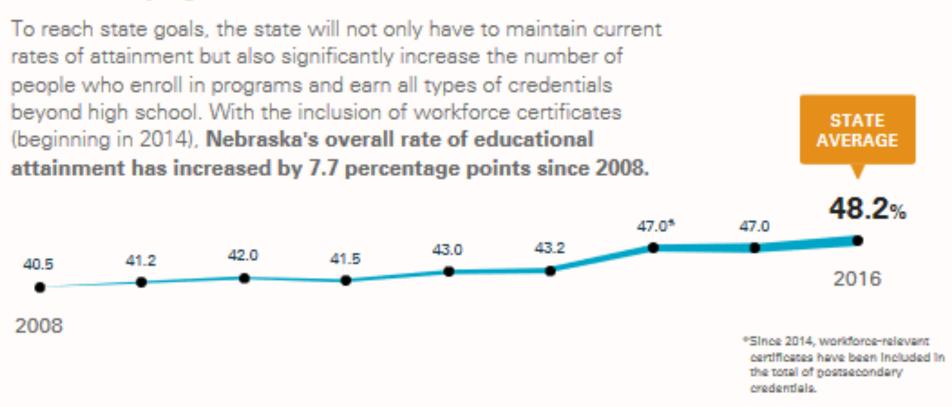
Between now and 2025, assuming current rates of degree and certificate production continue, about 24.2 million Americans will earn postsecondary credentials. To reach the goal, 16.4 million more need to be added to that total. Lumina is committed under our current strategic plan to make substantial progress by 2020 toward this total. Specifically, our target is to increase attainment by 5.9 million over the next three years. These

How Nebraska compares to the nation

Educational attainment in Nebraska exceeds the national average, but work remains before it reaches 60 percent.



Nebraska's progress



Comparing Nebraska Counties

]

Exploring educational attainment at the local level can be especially helpful to state and local leaders as they work on talent development. For example, by pinpointing counties or regions where attainment lags, resources can be targeted where they're needed most. Conversely, in areas of high attainment, other regions may find practices or processes they can emulate.

Compare degree attainment rates across Nebraska's 93 counties. Attainment is shown here as the percentage of people ages 25-64 with at least an associate degree.*

here as the percentage of people ages 25-64 with at least an associate degree.*									
								COUNTY NAME ▼▲ POPULATION ▼▲ *ATTAINMENT ▼▲	
								ATTAINM	
53.8%	51.8%	51.3%	48.8%	47.6%	47.3%	47.2%	47.1%	46.1%	45.8%
Wayne	Lancaster	Sarpy	Seward	Douglas	Pierce	Washin	Dawes	Sioux	Arthur
45.8%	45.4%	44.8%	44.3%	43.5%	43.2%	43.0%	42.2%	42.1%	42.0%
Buffalo	York	McPher	Hooker	Grant	Saunders	Holt	Cedar	Nemaha	Phelps
41.8%	41.3%	41.1%	41.0%	41.0%	40.9%	40.8%	40.8%	40.0%	40.0%
Stanton	Hamilton	Sheridan	Keith	Cass	Madison	Thomas	Frontier	Fillmore	Cheyen
39.6%	39.0%	38.6%	38.5%	38.4%	38.4%	38.3%	38.2%	38.1%	38.1%
Knox	Polk	Garden	Blaine	Thayer	Cuming	Logan	Gage	Lincoln	Adams
37.9%	37.8%	37.7%	37.6%	37.4%	37.2%	37.1%	37.1%	36.9%	36.9%
Dundy	Furnas	Antelope	Kearney	Otoe	Boone	Webster	Custer	Platte	Gosper
36.8%	36.4%	36.1%	36.1%	36.0%	35.9%	35.8%	35.8%	35.6%	35.6%
Greeley	Wheeler	Perkins	Clay	Valley	Hayes	Nuckotts	Red Wil	Franktin	Scotts
35.5%	35.3%	35.3%	35.3%	35.3%	35.0%	34.9%	34.9%	34.8%	34.3%
Burt	Chase	Loup	Butler	Morrill	Harlan	Banner	Көуа Р	Cherry	Boyd
34.2%	34.1%	33.7%	33.6%	33.1%	32.4%	31.8%	31.0%	31.0%	31.0%
Brown	Deuel	Box Butte	Howard	Dixon	Richard	Rock	Nance	Hitchcock	Dodge
30.8%	30.5%	30.5%	30.4%	30.3%	30.3%	30.1%	28.3%	28.2%	27.7%
Hall	Merrick	Sherman	Garfield	Johnson	Pawnee	Saline	Kimball	Jefferson	Thurston
26.9%	24.7%	20.5%							
Dawson	Colfax	Dakota							

Results by race and ethnicity in Nebraska



A growing proportion of today's learners are African-American, Hispanic, and American Indian; and data show persistent and troubling gaps between their attainment levels and those of their white peers. Addressing these gaps – and expanding post-high-school learning opportunities for all – is essential to reducing the inequality that influences much of American life.

Explore **Nebraska's attainment rates across five racial and ethnic groups,** and see how it performs relative to other states. Attainment is shown here as the percentage of residents, ages 25-64 with at least an associate degree.*

